





### **General Description**

The Robertshaw Model 566 Vibration Monitor is a solid state instrument that encompasses a variety of functions all in one unit.

Vibration can be monitored in either velocity or acceleration. The standard ranges are 0 to 1.5 inches/second or 0 to 3 inches/second when sensing velocity and 0 to 5 g's or 0 to 10 g's when sensing acceleration.

A 4 - 20 mADC output is provided to drive a 750 ohm maximum load.

The Model 566 includes two solid state Triacs (2 amp @ 120/240 VAC) which can be operated in a N.O. or N.C. configuration. Alarms are capable of being latched or nonlatched (ON-OFF). Alarm # 1 has a monitor time delay adjustable from 0.5 to 15 seconds. LED setpoint indicators are provided to indicate the alarm condition.

The Model 566 vibration instrument and optional remote mounted sensor are housed in a weather proof and explosion proof enclosure.

**NOTE** that on the remote sensor unit the connection from the Model 566 to the remote sensor need only be an ungrounded pair of twisted wire.

Sales Manual Section 140 Product Specification Model 566

## Model 566 Velocity-Acceleration Vibration Monitor



#### **Features and Benefits:**

- Explosion Proof CSA Certified & FM Approved
- Weather Proof CSA Certified Type 4 (Equivalent to NEMA 4)
- **Two Trip Points** Field Selectable
- **Two Measuring Modes** Field Selectable Acceleration or Velocity without loss of accuracy
- Monitor (Time) Delay On Alarm #1
- Analog Output 4 – 20 mADC output

# Invensys.

## **Principle of Operation**

The Model 566 employs totally solid state circuitry. Velocity or acceleration sensing mode of operation is field selectable without loss of accuracy. The unit is factory calibrated in all ranges. Two alarm set points and a 4 - 20 mADC output are standard.

A machine power monitor input, such as 120 or 240 VAC is used to enable the monitor delay and analog output circuitry when the monitored machine is turned on. The time delay period can be set in the field up to 15 seconds.

The indicators (LED) will illuminate when the set points are reached. They are electrically connected in the circuit prior to the time delay to allow for field calibration of the alarm set points without shutting down the machine being monitored.

- Alarm #1 Operates with adjustable time delay (0.5-15 Sec.). When a vibration signal continues to exceed the set point for as long as the time delay setting, the alarm actuates.
- Alarm #2 Actuates when vibration signal exceeds set point. No time delay function is available.
- Latch Disable Disables alarm latches. Alarms reset automatically when vibration level returns to normal from an alarm condition.

#### **AVOID CATASTROPHIC FAILURE**

Vibration is an excellent early warning of machine deterioration. The Robertshaw Model 566 Vibration Switch senses the causes of excessive machine vibration before failure. The major causes of excessive machine vibration are: imbalance of a rotating member, misalignment, defective bearings and defective belts. The Robertshaw Vibration Switch responds to destructive vibration by shutting down your machine when the vibration trip level is exceeded, preventing catastrophic damage and extensive repairs and down time.

In most cases, vibration monitoring can detect a problem long before damage is done. For example, vibration monitoring provides a much earlier warning of machine deterioration than temperature monitoring.

Small and gradual machine deterioration shows up as significantly increased vibration. Early detection usually permits continued operation until a scheduled shutdown.

## **Specifications**

#### Environmental

<i>Enclosure</i> Aluminum, unpainted (standard) Aluminum, epoxy painted (optional)
Enclosure Gasket Neoprene
Enclosure Cover Hardware Stainless steel
Enclosure Rating:
CSA Certification:
Model 566:
Class I, Div. 1, Group C & D;
Class II, Div. 1, Group E, F & G;
Enclosure Type 4 (weather tight)
Remote Sensor:
Class I, Div. 1, Group C & D;
Class II, Div. 1, Group E, F & G;
Enclosure Type 4 (weather tight)
FM Approval:
Model 566:
Class I, Div. 1, Group C & D;
Class II, Div. 1, Group E, F & G;
Remote Sensor:
Class I, Div. 1, Group B, C & D;
Class II, Div. 1, Group E, F & G;
Enclosure Type 4 (weather tight)
<b>Operating Temperature Range</b> 40° +176° F
$(-40^{\circ} + 80^{\circ} \text{ C})$
Storage Temperature65° +200° F
(-54° +93° C)
<i>Humidity</i>
<i>Shock</i>

#### Electrical

Supply Voltage 120 VAC ±10%, 50/60 Hz (standard) 240 VAC ±10%, 50/60 Hz (optional) Input Signal: Velocity: **Low Range** ...... 0 – 1.5 in./sec. RMS High Range  $\dots 0 - 3$  in./sec. RMS Acceleration: **Low Range** ..... 0-5 G's RMS **High Range** ...... 0 – 10 G's RMS Output Signal Load Limit ..... 750 Ohms maximum Solid State Relay Rating ..... Triac, AC current only 120 or 240 VAC Inductive, 2 amp max., 50 mA min., Leak rate 1 mA maximum Time Delay ...... Field Adjustable 0.5 to 15 Seconds (Alarm #1 only)

#### Dimensions

#### Performance

Accuracy:

<b>Relay Set Point</b>	$\pm 10\%$ of setting with
	a repeatability of 2%
Analog Output	$\pm 5\%$ of span (4 – 20 mADC)
Supply and Load Varia	<i>ution</i> Less than +0.1
Frequency Response .	Flat response 8 Hz to 1 kHz
<b>Output Current Limit</b> .	22 mA maximum

### **Ordering Information**

	566 – A1 – E
Key Model Number —	
Supply Power – See Table 1 —	
Sensor Location – See Table 2 —	
Special Options – See Table 3	

Key Model Number						
Designation	Description					
566	Velocity–Acceleration Monitor. Velocity range 0-1.5, 0-3 inches/second. Acceleration range 0-5 G, 0-10 G. Explosion proof & weather proof enclosure					

#### Table 1 – Supply Power

Designation	Description						
А	120 VAC, 50/60 Hz						
В	240 VAC, 50/60 Hz						

Table 2 –	Sensor	Location
-----------	--------	----------

Designation	Description
1	Internal
2	Remote mounted. Can be mounted up to 1000 feet (300 m) from Model 566 using ungrounded twisted pair wires (not supplied).

#### **Table 3 – Special Options**

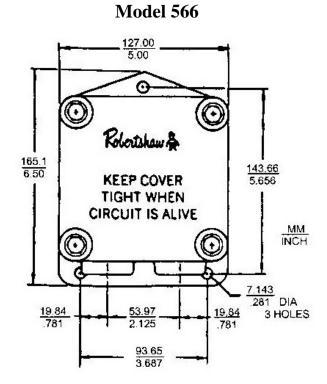
Designation	Description
Omit	No special options.
	Enclosure exterior painted with gray epoxy enamel for added corrosion protection.

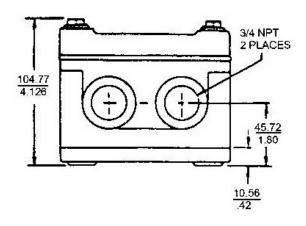
### Net Weight

566-( )1	5.6 lb (2.5 kg)
566-( )2	6.6 lb (3 kg)

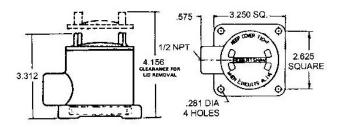
### **Shipping Weight**

566-( )1	
566-( )2	10 lb (4.5 kg)





### **Optional Remote Sensor**



#### **Customer Connections**

XDCR (-) (+)	4-20ma (-) (+)						ALARM #1		ALARM #2		AC POWER (N) (H)	
Ø.Ə	Ø	Ð	0	Ø	Ø	0	$\bigcirc$	Ø	Ø	l Ø	Ø	θ
	R	_	ALA			<u> </u>	SOL	TE			ISTRU	HO VAC
ANALOG OUTPUT				FR	40 VAI OM HINE	ALAR C	M#1	SO ST/ ALAR	TE	FOV	VER	



U.S.A. & Canada Robertshaw Industrial Products 1602 Mustang Drive Maryville, Tennessee 37801 Phone: (865) 981-3100 Fax: (865) 981-3168 http://www.robertshawindustrial.com

Exports Invensys Controls 1701 Byrd Avenue P.O. Box 26544 Richmond, Virginia 23261-6544 Phone: (804) 756-6500 Fax: (804) 756-6561

Q-4057 (11/05)

Printed in U.S.A.

